# MiTOP-E1/T1

## SFP-Format TDM Pseudowire Gateway



- TDM circuit emulation over a packet-switched network (PSN) with CESoPSN (RFC 5086) and SATOP (RFC 4553) payload encapsulation
- ASIC-based architecture for minimizing processing delay
- · Advanced clock distribution mechanism, including synchronous Ethernet (Sync-E
- Configurable jitter buffer
- Comprehensive OAM and performance monitoring

MiTOP-E1/T1 is a TDM pseudowire (PW) access gateway extending TDM-based services over packet-switched networks.

Housed in a Small Form-Factor Pluggable (SFP) enclosure, it is designed for quick and simple insertion into any 100/1000BaseFx Ethernet port with an MSA-compatible socket.

MiTOP-E1/T1 is a simple and cost-effective alternative to external, standalone gateways or conversion cards for each user device, saving on space, power consumption, cabling, and simplifying management.

#### TDM PSEUDOWIRE SPACE BEFORE = 12

The TDM port connects to any standard E1 or T1 device. E1 and T1 interfaces feature:

- G.703, G.704, framed and unframed modes
- SF and ESF framing (T1).

MiTOP-E1/T1 is transparent to all signaling protocols.

#### **Pseudowire Performance**

High-performance ASIC-based buffering and forwarding techniques minimize end-to-end processing delay.

The gateway provides a legacy over PSN solution for transmitting E1/T1 streams over packet switched networks. The device converts the data stream from its user E1/T1 ports into packets for transmission over the network. The addressing scheme of these packets is

UDP/IP, MPLS or MEF. These packets are transmitted via a 100/1000BaseFx port of the host device to the PSN. A remote pseudowire gateway converts the packets back to TDM traffic.

Configurable packet size balances between PSN throughput and delay.

Large configurable jitter buffer per each PW connection compensates for the delay variation introduced by the PSN.

The gateway supports the following encapsulation methods:

- Payload CESoPSN and SAToP
- Network MPLS, MEF, UDP/IP.

#### Pseudowire QoS/CoS

For Ethernet networks – the outgoing pseudowire packets are assigned a dedicated VLAN ID according to 802.1Q and marked for priority using 802.1p bits. For IP networks – the outgoing pseudowire packets are marked for priority using ToS (including the DSCP and Diffserv bits).

For MPLS networks – the outgoing pseudowire packets are assigned to a specific MPLS tunnel and marked for priority using EXP bits.

#### **OAM and Performance Monitoring**

RAD's TDM PW OAM mechanism verifies connectivity and prevents pseudowire configuration mismatch.

The following RFC-2495 E1/T1 physical layer performance statistics are available: BES, ES, SES and UAS.

#### **RESILIENCY**

E1 or T1 loss of signal is propagated by sending an electrical LOS signal to the 100/1000BaseFx port, and is visually indicated by the LOS LED (red) turning on. This in turn can automatically turn off the LAN link. Turning on/off the packet link is user-configurable (enabled or disabled).

#### **TIMING AND SYNCHRONIZATION**

Synchronization between TDM devices is maintained by deploying advanced clock distribution mechanisms. The clocking options are:

- Internal the master clock source for the TDM circuit is the internal oscillator
- Loopback the transmit clock for the TDM circuit is derived from the E1/T1 port receive clock
- Adaptive the clock from the TDM circuit is recovered from the PSN. Clock recovery conforms to G.823 using G.8261/G.8262-defined scenarios.
- Sync-E (Gigabit Ethernet only) –
  Synchronous Ethernet timing is received via PSN and used to create a



### SFP-Format TDM Pseudowire Gateway update the field

locked TDM clock. This ensures both sides of the network work with the same clock source.

 External – E1/T1 Tx clock is locked to an external clock source, such as DSL NTR timing.

Jitter and wander of the recovered clock are maintained at levels that conform to G.823/G.824 traffic. For adaptive clock recovery, the recovered clock performance depends on the packet network characteristics.

#### **MANAGEMENT AND SECURITY**

The units can be managed using different ports and applications:

- Out-of-band via I2C channel via the SFP edge connector
- Inband via the Ethernet port, using a Web browser.

To facilitate integration of a new device into an IP network, if no IP address has been manually configured, MiTOP-E1/T1 automatically requests one from the DHCP server upon booting.

Management traffic can run over a dedicated VLAN.

Application software can be downloaded to MiTOP-E1/T1 via:

- SFP-CA unit, using YMODEM protocol
- Central server, using TFTP.

#### **ARCHITECTURE**

Housed in a Small Form Factor Pluggable (SFP) package, MiTOP-E1/T1 complies with the Multi-Source Agreement.

Running on power derived from the host device, it requires no additional power supply.

MiTOP-E1/T1 is hot-swappable and features a special release mechanism for easy extraction from the SFP socket.

#### **OPERATION AND MAINTENANCE**

An optional configuration adapter (SFP-CA) is available for connecting MiTOP-E1/T1 to a PC via a USB 2.0 port. The configuration adapter is used for preliminary configuration or software download.

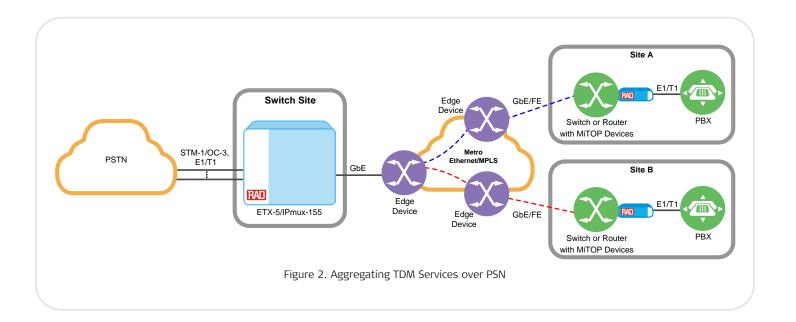
#### MONITORING AND DIAGNOSTICS

External and internal loopbacks can be used to check TDM link connectivity.

Alarms detected during operation are stored in a buffer holding up to 100 events.

TDM alarms of a connected device are forwarded to the peer side using the control word of the PW packet. Alarm Indication Signals (AIS) are sent to the connected TDM device if no PW packets are received or an L-bit Active packet is received.

## **Applications**



## **Specifications**

#### **E1 INTERFACE**

#### **Number of Ports**

1

#### Compliance

G.703, G.704, G.823, G.775

#### **Data Rate**

2.048 Mbps

#### Line Code

HDB3, AMI

#### **Jitter and Wander Performance**

Per ITU-T G.823

#### Framing

Framed, unframed

#### Line Impedance

120Ω, balanced

#### Cable Type

UTP CAT-5

#### Cable Length

Up to 2500m (8202 ft) max, over 22 AWG wire

#### Connector

**RJ-45** 

#### T1 INTERFACE SPACE BEFORE = 12

#### **Number of Ports**

1

#### Compliance

G.824, T1.403, G.703, G.823, T1-231, AT&T TR-62411, G.775

#### **Data Rate**

1.544 Mbps

#### Line Code

B8ZS, AMI

#### Jitter and Wander Performance

Per AT&T TR-62411, ITU-T G.823, ITU-T G.824

#### Framing

Framed (ESF, D4), unframed

#### Line Impedance

 $100\Omega$ , balanced

#### Cable Type

UTP CAT-5

#### Cable Length

Up to 1829m (6000 ft) max, over 22 AWG wire

#### Connector

RJ-45

## ETHERNET INTERFACE SPACE BEFORE =

#### Type

100/1000BaseFx

#### Compliance

IEEE 802.3

#### **Edge Connector**

SFP-based, MSA-compliant

#### PSEUDOWIRE CONNECTIONS SPACE BEFORE = 12

#### Standard Compliance

CESOPSN: IETF RFC 5086 SATOP: IETF RFC 4553

#### MEF: MEF 8

#### **Number of PW Connections**

1

#### Jitter Buffer Depth

E1: up to 256 ms

Unframed T1: up to 340 ms

Framed T1: up to 256 ms

#### **GENERAL**

#### **Indicators**

LINK (green) – Ethernet link status

LOS (red) - E1/T1 signal status

#### Physical

Height: 12.4 mm (0.49 in) Width: 14.0 mm (0.55 in) Depth: 74.1 mm (2.91 in) Weight: 30.0 g (1.0 oz)

#### **Power Supply**

3.3V, up to 330 mA (Fast Ethernet)3.3V, up to 410 mA (Gigabit Ethernet)

#### **Power Consumption**

1.1W (Fast Ethernet)

1.35W (Gigabit Ethernet)

#### **Environment**

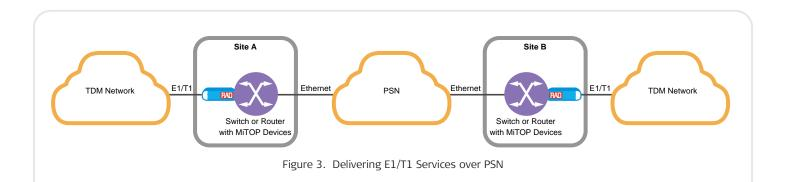
Temperature:

MiTOP-E1/T1/FE:

Ambient: -40 to 65°C (-40 to 149°F) Case: -40 to 80°C (-40 to 176°F)

MiTOP-E1/T1/GE:

Ambient: -40 to 60°C (-40 to 140°F) Case: -40 to 75°C (-40 to 167°F) Humidity: Up to 90%, non-condensing



## MiTOP-E1/T1

## SFP-Format TDM Pseudowire Gateway

## **Ordering**

#### **RECOMMENDED CONFIGURATIONS**

#### MiTOP-E1/T1/FE

SFP-format TDM pseudowire gateway, Fast Ethernet SFP port interface

#### MiTOP-E1/T1/ GE

SFP-format TDM pseudowire gateway, 10/100/1000BaseT Ethernet user port

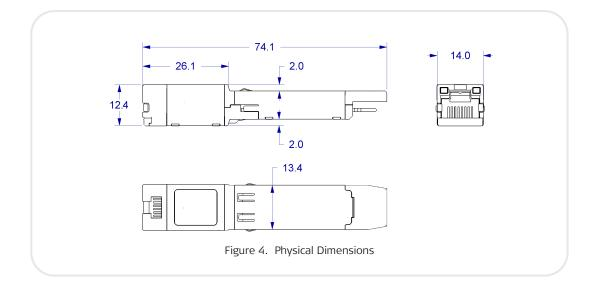
#### **SPECIAL CONFIGURATIONS**

Please contact your local RAD partner for additional configuration options

#### **OPTIONAL ACCESSORIES**

#### SFP-CA.2

Configuration adapter for connecting MiTOP-E1/T1 to a PC



#### International Headquarters

24 Raoul Wallenberg Street Tel Aviv 69719, Israel Tel. 972-3-6458181 Fax 972-3-6498250, 6474436 E-mail market@rad.com

#### North America Headquarters

900 Corporate Drive Mahwah, NJ 07430, USA Tel. 201-5291100 Toll free 1-800-4447234 Fax 201-5295777 E-mail market@radusa.com

